

WLB92

Industrial LED Light Bar

- Improve worker productivity and ergonomics with bright, high-quality, uniform light
- Avoid damage and nuisance repairs with a rugged metal housing and shatterproof cover
- Save maintenance time and lower utilities expenses with long-life, energy-efficient LEDs





Advanced LED lighting for your factory, flexibility for you.

With the WLB92, there are a variety of mounting options, ac and dc models and dimming functions available to suit your lighting needs.

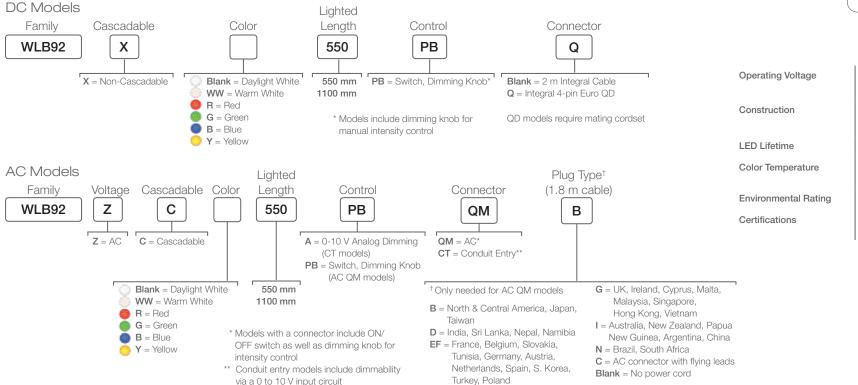


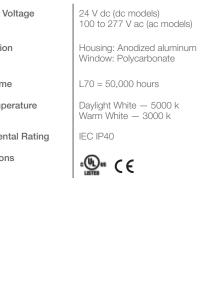
















LMBWLB92



LMBWLB92S



LMBWLB92CLIP



LMBWLB92RAS



LMBWLB92HK5

AC Power Cordset 1.8 m (6')

for use with models using QM connector



LQMAC-306B

LQMAC-306D

LQMAC-306EF

LQMAC-306G

LQMAC-306I

LQMAC-306N

Flying Leads

North & Central America, Japan, Taiwan

India, Sri Lanka, Nepal, Namibia

France, Belgium, Slovakia, Tunisia, Germany, Austria, Netherlands, Spain, S. Korea, Turkey, Poland

UK, Ireland, Cyprus, Malta, Malaysia, Singapore, Hong Kong, Vietnam

> Australia, New Zealand, Papua New Guinea, Argentina, China

Brazil, South Africa

Double-ended Cascading Male straight/Male straight

LQMAEC-3005SS 0.15 m (0.51) LQMAEC-301SS 0.31 m (1.0') LQMAEC-303SS 0.91 m (3.0')

DC Cordsets

4-Pin M12/ Euro-Style Straight connector models listed; for right-angle, add RA to the end of the model number (example, MQDC-406RA)

4-Pin M12/Euro-Style Splitter

CSB-M1241M1241 0.3 m (1') male trunk; 2 x 0.3 m (1') female branches

MQDC-406


MQDC-415

MQDC-430

2 m (6.51)

5 m (15')

9 m (30')





1-888-373-6767 www.bannerengineering.com

